

Universal LightProbe[™] S2 Penta High-Sensitivity Sensor

The Universal Lightprobe S2 Penta High-Sensitivity Sensor features the same popular built-in color binning as the regular Penta Sensor, however, it is designed to test extremely dim LEDs.

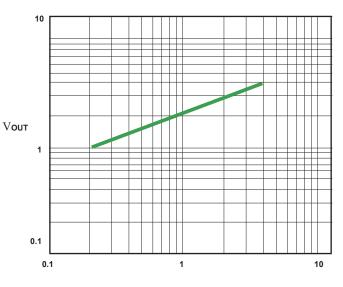


Part Number: ULP S2 PCI/V HS

INTENSITY RESPONSE:

The Universal LightProbe S2 Penta High Sensitivity Sensors provide an analog output ranging from 0 to 4 volts, corresponding to the LED's luminous intensity in millicandelas (C.I.E. photopic-curve-corrected). The mcd-related output is consistent with most LED manufacturer's specifications, eliminating the need for any conversion. A read-out of less than 50mV indicates under-ranging (LED too dim) and over 4.0 volts indicates over-ranging (LED too bright). The Sensor's intensity response depends on a variety of factors, including the size of the LED, the aperture of the fiber-optic probe, and the distance of the probe tip from the LED emitter. The Universal LightProbe Penta High Sensitivity Sensor will test finished-product LED displays (through-hole T-1 3/4 LEDs) in the range of 1 mcd to 15 mcd. For more information on sensitivity response in millicandelas, please see Application Note 35.

- Analog output ranging from 0 to 4 volts
- Corresponds to LED's luminous intensity in millicandelas
- C.I.E. photopic-curve-corrected
- Tests PLCC surface-mount LEDs frim 1mcd to 15mcd
- Read-out < 50mV indicates under-ranging the LED is too dim
- Read-out > 4 volts indicates over-ranging the LED is too bright
- Note: Intensity response depends on size of LED, the aperture of the fiber-optic probe and the distance between the probe tip and the LED emitter; for more information on Sensor Sensitivity Responses in millicandelas, please see Application Note 35



Luminous Intensity (mcd)
Typical response for PLCC green LED tested with Universal LightProbe
Penta S2 High-Sensitivity Sensor and Small-Aperture Fiber-Optic Probe

PO Box 751 • South Freeport, ME 04078 USA | Phone (207) 865-9181 • Fax (207) 510-8039 www.optomisticproducts.com info@optomisticproducts.com



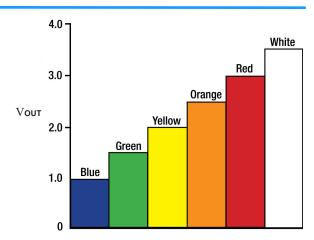
Page **2** of 2

UNIVERSAL LIGHTPROBE™ S2 PENTA HIGH-SENSITIVITY SENSOR

COLOR RESPONSE:

- Test for the five main LED colors, plus white
- Unambiguous and stable analog voltage output
- Color output is independent of LED intensity

Blue: 1.0 volts
Green: 1.5 volts
Yellow/Amber: 2.0 volts
Orange: 2.5 volts
Red: 3.0 volts
White: 3.5 volts



All Universal LightProbe Sensors share the same form, and are pre-programmed to suit specific LED test requirements. The small size and non conductive housing is specifically designed to accommodate today's high-density test fixtures.

PENTA HIGH-SENSITIVITY SENSOR CHARACTERISTICS:

Operating temperature range: 0°C to 70°C

Power consumption: Operates between +5 and 28 volts D.C., at 6mA max. Less than 4.75 volts is not recommended

Voltage protection: Withstands up to +40 volts, & reverse polarity to -18 volts

Output Pins: 4 gold-plated standard wire-wrap pins (0.025 in. sq.)

Sensor Size: 0.560 in. dia x 1.38 in. long

Typical response times: <1.2s color & intensity outputs simultaneously (the brighter the LED, the shorter the

response time)

Fiber-Optic Probes: Wide Aperture Fiber-Optic Probe recomended

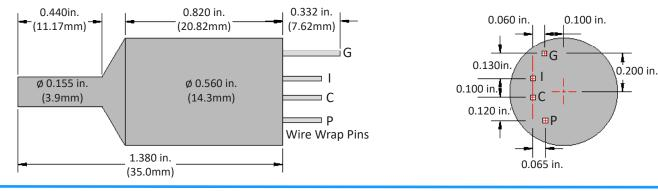
Four standard wire-wrap pins

G - **Ground** - common for analog output and power input

I - Intensity of LED under test (relative)

C - Color of LED under test

P - DC Power Input: Between +5 and 28 volts; less than 4.75 volts is not recommended



PO Box 751 • South Freeport, ME 04078 USA | Phone (207) 865-9181 • Fax (207) 510-8039 www.optomisticproducts.com info@optomisticproducts.com

The information in this data sheet is intended to be a general product description. Optomistic Products reserves the right to make changes in specifications and characteristics at any time without notice. Unless specified otherwise, all dimensional values are nominal. ©2018 Optomistic Products. All rights reserved.